

## SWIMMING POOL DATA

SURFACE AREA	=	5,080 SQ. FT.		
PERIMETER	=	294 FT.		
DEPTHS	=	3'-6" TO 12'-3"		
VOLUME	=	278,982 GAL.		
6 HR TURNOVER	=	775 GPM		
NEW DECKING = 13,115 SQ. FT. (INCLUDING OPTIONAL GRASS AREA)				
OPTIONAL GRASS	=	2,100 SQ. FT.		

### LEGEND

MD	=	MAIN DRAIN
RA	=	ROPE ANCHOR
UL	=	UNDERWATER LIGHT
GR	=	GRABRAIL
RP	=	RACING PLATFORM
BS	=	BACKSTROKE STANCHION
HR	=	HANDRAIL
MGC	=	MOVEABLE GUARD CHAIR
IM	=	ONE METER DIVE STAND
AL	=	ACCESSIBLE LIFT
WP	=	STATIONARY WATERPOLO GOAL





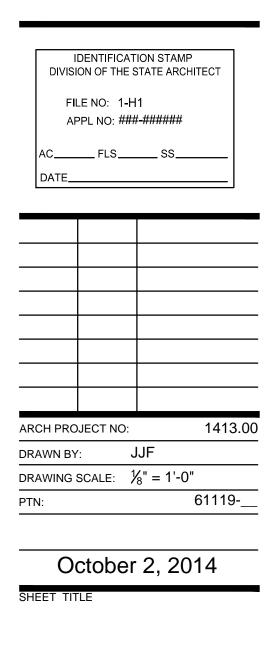


# ENCINAL HIGH SCHOOL POOL

# IMPROVEMENTS

210 CENTRAL AVENUE ALAMEDA, CA 94501

Alameda Unified School District



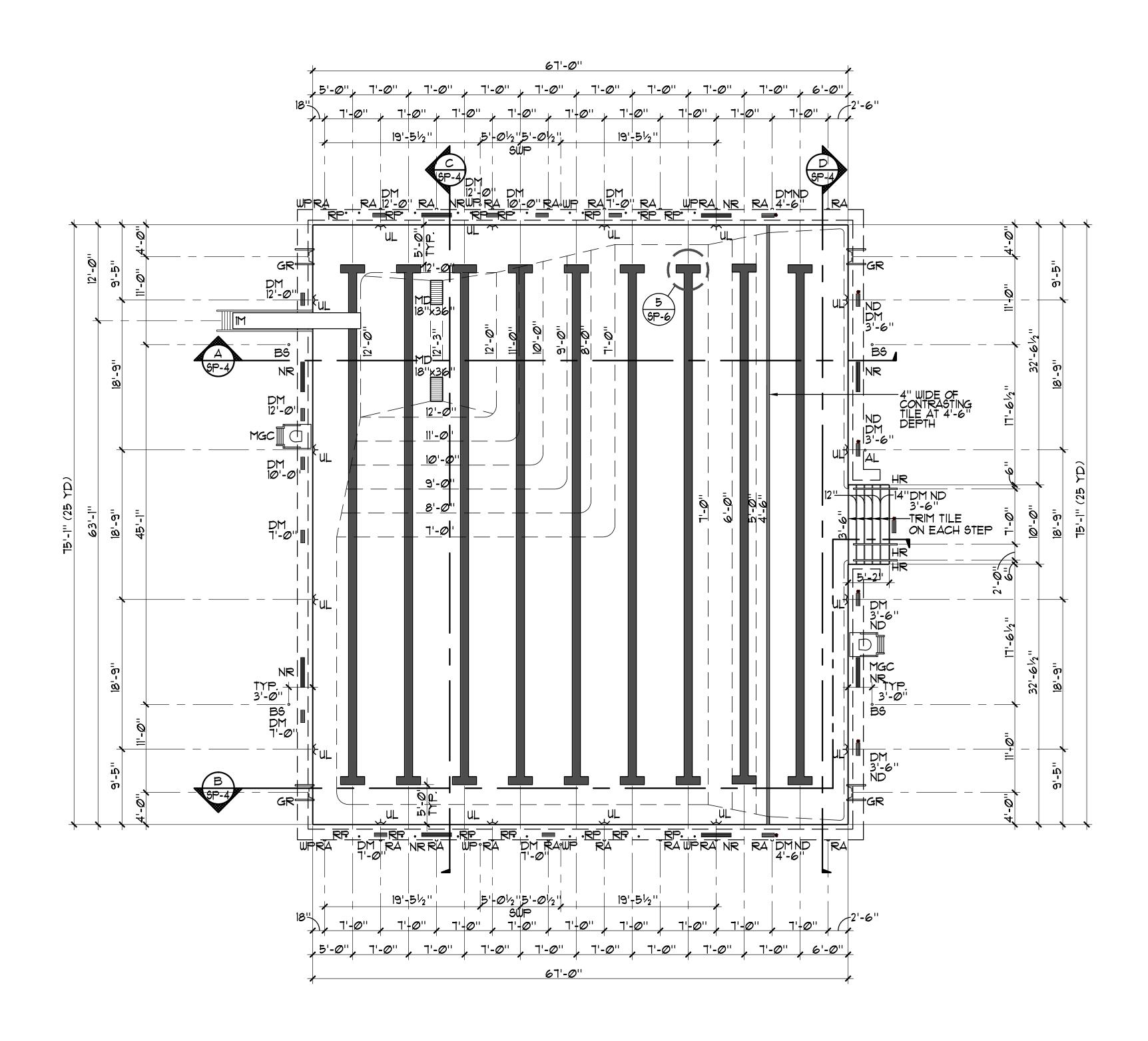
## POOL AREA LAYOUT PLAN

SS-1

SHEET NUMBER



(1413.00 - Encinal HS Pool Improvements, AUSD\Drawings\02-SD\1413.00 ENCINAL HS POOL.pln;9/2/2014;3:27 PM



<sup>1</sup>⁄8''=1'-Ø''

### SWIMMING POOL DATA

SURFACE AREA	=	5,080 SQ. FT.
PERIMETER	=	294 FT.
DEPTHS	=	3'-6" TO 12'-3"
VOLUME	=	278,982 GAL.
6 HR TURNOVER	=	775 GPM

### LEGEND

MD	=	MAIN DRAIN
DM	=	DEPTH MARKER
NR	=	NO RUNNING
ND	=	NO DIVING
RA	=	ROPE ANCHOR
uL	=	UNDERWATER LIGHT
GR	=	GRABRAIL (1)
RP	=	RACING PLATFORM 5
BS	=	BACKSTROKE STANCHION
HR	=	HANDRAIL (4)
MGC	=	MOVEABLE GUARD CHAIR (5P-9)
IM	=	ONE METER DIVE STAND
WP	=	STATIONARY WATERPOLO GOAL
AL	=	ACCESSIBLE LIFT



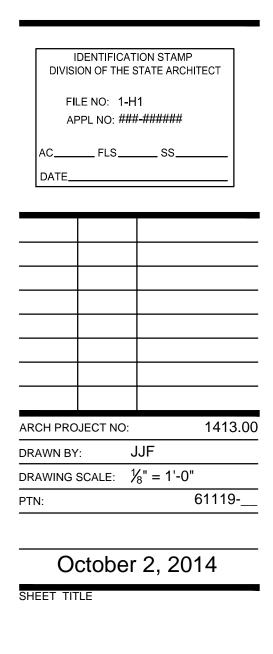




# ENCINAL HIGH SCHOOL POOL IMPROVEMENTS

210 CENTRAL AVENUE ALAMEDA, CA 94501

Alameda Unified School District

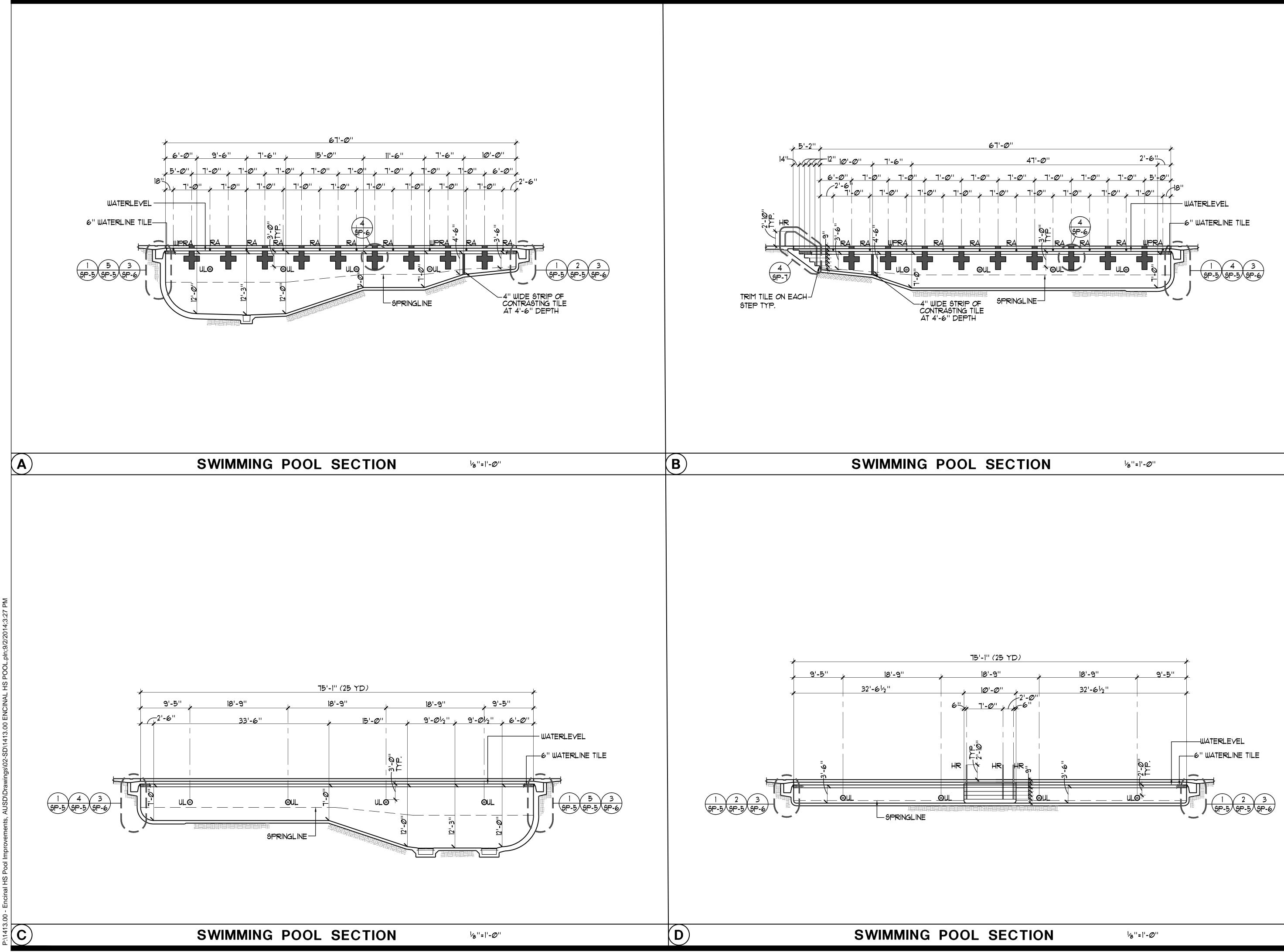


### SWIMMING POOL LAYOUT PLAN

SP-1

SHEET NUMBER







**SWIMMING POOL** SECTIONS

SHEET NUMBER

